AK Series

Low Energy Brackish Water RO Elements

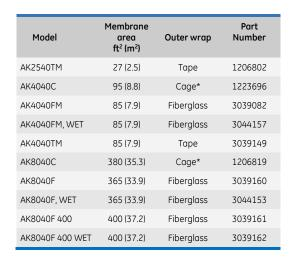
The A-Series, family of proprietary thin-film reverse osmosis membrane elements are characterized by high flux and high sodium chloride rejection. AK Low Pressure Brackish Water Elements are selected when high rejection and low operating pressures are desired. These elements allow significant energy savings since good rejection is achieved at operating pressures as low as 100 psi (689 kPa).

Table 1: Element Specification

Membrane A-series, thin-film membrane (TFM*)	
--	--

Model	Average permeate flow gpd (m3/day) ^{1,2}	Average NaCl rejection ^{1,2}	Minimum NaCl rejection ^{1,2}
AK2540TM	710 (2.7)	99.0%	98.0%
AK4040C	2,500 (9.5)	99.0%	98.0%
AK4040FM	2,200 (8.3)	99.0%	98.0%
AK4040FM, WET	2,200 (8.3)	99.0%	98.0%
AK4040TM	2,200 (8.3)	99.0%	98.0%
AK8040C	9,900 (37.5)	99.0%	98.0%
AK8040F	9,600 (36.3)	99.0%	98.0%
AK8040F, WET	9,600 (36.3)	99.0%	98.0%
AK8040F 400	10,500 (37.9)	99.0%	98.0%
AK8040F 400 WET	10,500 (39.7)	99.0%	98.0%

 $^{^{\}rm 1}$ Average salt rejection after 24 hours operation. Individual flow rate may vary +25%/-15%.



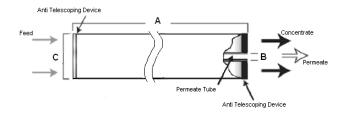


Figure 1: Element Dimensions Diagram - Female

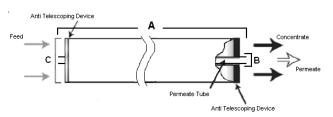


Figure 2: Element Dimensions Diagram - Male



 $^{^2}$ Testing conditions: 500ppm NaCl solution at 115psi (793kPa) operating pressure, 77°F (25°C), pH7.5 and 15% recovery.

Table 2: Dimensions and Weight

	Dimensions, inches (cm)			Boxed
Model ²	Α	B1	C ³	Weight lbs (kg)
AK2540*M	40.0	0.75	2.4	5
	(101.6)	(1.9) OD	(6.1)	(2.3)
AK4040C	40.0	0.625	3.9	8
	(101.6)	(1.59)	(9.9)	(3.5)
AK4040*M	40.0	0.75	3.9	8
	(101.6)	(1.9) OD	(9.9)	(3.5)
AK4040*M WET	40.0	0.75	3.9	8
	(101.6)	(1.9) OD	(9.9)	(3.5)
AK8040*, AK8040* 400	40.0	1.125	7.9	32
	(101.6)	(2.86)	(20.1)	(14.5)
AK8040*, AK8040* 400 WET	40.0	1.125	7.9	35
	(101.6)	(2.86)	(20.1)	(16)

Table 3: Operating and CIP parameters

Typical Operating Pressure	100 psi (689 kPa)
Typical Operating Flux	10-20 GFD (15-35LMH)
Maximum Operating Pressure	400 psi (2,756 kPa)
Maximum Temperature	Continuous operation: 122°F (50°C), Clean In Place (CIP): 122°F (50°C)
pH Range	Optimum rejection: 7.0-7.5, Continuous operation: 4.0-11.0, Clean In Place (CIP): 2.0-11.5
Maximum Pressure Drop	Over an element: 12 psi (83 kPa) Per housing: 50 psi (345 kPa)
Chlorine Tolerance	1,000+ ppm-hours, dechlorination recommended
Feedwater	NTU < 1 SDI < 5

Page 2 FS1263EN

¹ Internal diameter unless specified OD (outside diameter).

² These elements are bagged dried, unless specified WET, before shipping.

³ The element diameter (dimension C) is designed for optimum performance in GE pressure vessels. Others pressure vessel dimension and tolerance may result in excessive bypass and loss of capacity.